
11/30/23, 4:05 PM PI Sheet





14-Pin BF Single-Mode w/TEC

High Power Single Mode SemiNex Lasers 12xx to 19xx nm Custom Wavelengths Available

Applications • OTDR

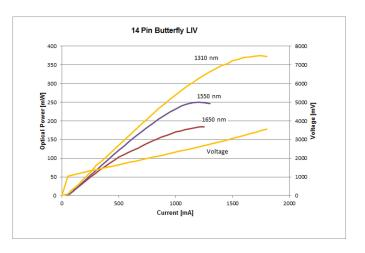
- LiDAR
- Free Space CommunicationsNetwork Test equipment

Features

- High Output Power High Dynamic Range
- High Efficiency Standard Low Cost Package
- Thermal Electric Cooler

SemiNex delivers the highest available power at infrared wavelengths between 12xx and 19xx nm. When necessary wavelengths between 12xx and 19xx nm. When necessary we will further optimize the design of our InP laser chips to meet our customers' specific optical and electrical performance needs. Diodes, bars and packages are tested to meet customer and market performance demands. Typical results and packaging options are shown. Contact SemiNex for additional details or to discuss your specific requirements. requirements.





11/30/23, 4:05 PM PI Sheet

11/30/23, 4:05 PM PI Sheet



14 Pin Single Mode Butterfly

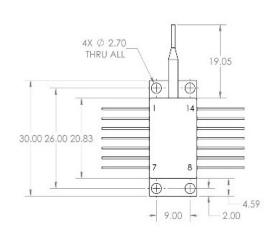


	Symbol	14BF-105	Units
Optical	-		
Center Wavelength	λ_{c}	1550	nm (±20)
Output Power (CW)	P∘	0.20	watts (±10%)
Spectral Width	δλ	10	nm 3dB
Slope Efficiency	η۰	0.2	W/A
FBG		No	
Electrical			
Power Conversion Eff.	η	10.00	%
Threshold Current	l _{th}	0.05	A
Operating Current	I _{op}	0.95	A
Operating Voltage	V _{op}	2.2	V
Lead Soldering Temp.	°C	250	°C
Mechanical			
Weight		88	g
Operating Temp.**		-40 to 60	°C
Storage Temp.		-40 to 80	°C
Fiber Length		1	meters
Connector		FC/PC	
Pinout Type		Type 1	
Thermistor			
Thermistor Constant	β	3950	β
Thermistor Resistance	R	10000	K ohm
TEC			
TEC Voltage (Vmax)		3.2	V
TEC Current (Imax)		2	A

Specified values are rated at a constant heat sink temperature of 20°C.

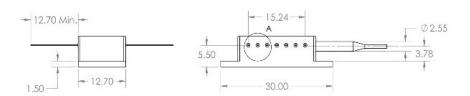
**Specified operating conditions are based on 20C heat sink temperature. High temperature operation will reduce performance and MTTF.

Unless otherwise indicated all values are nominal.



Type 1		
Pin	Function	
1	TEC anode(+)	
2	thermistor	
3	PD anode(+)(optional)	
4	PD cathode(-) (optional)	
5	thermistor	
6,7,8,9,12	no connection	
10	laser anode(+)	
11	laser cathode(-)	
13	case ground	
14	TEC cathode(-)	





11/30/23, 4:05 PM PI Sheet

a product or its application. SemiNex Corporation reserves the right to change at any time without notice the design, specification, deduction, fit or form of its described herein, including withdrawal at any time of a product offered for sale herein. Users are encouraged to visit www.seminex.com for the latest data. SemiNex Corporation makes no representations that the products herein are free from any intellectual property claims of others. Please contact SemiNex for more information. • 2016 SemiNex Corporation

SemiNex Corporation • 153 Andover St • Danvers, MA 01923 • 978-326-7700 • Email: info@seminex.com • www.seminex.com

Date Created: Nov 30 2023 10:05PM UTC