Q-TUNE-G

AIR COOLED, DIODE PUMPED, TUNABLE WAVELENGTH Q-SWITCHED LASER

FEATURES

Seamless laser and Optical Parametric Oscillator (OPO) integration

Turnkey performance due water-free pump laser design

Microprocessor controlled operation with selfoptimization, self-calibration capability

Guaranteed > 2 Gshot pump diode lifetime

Hands-free, automated tuning from 680 to 2100 nm

Up to 100 Hz pulse repetition rate

Up to 12 mJ pulse energy in near-IR range

<10 cm⁻¹ linewidth (broadband version available by request)

Internal or external triggering modes

Separate output ports for access to pump laser wavelengths

Low power consumption – from 50 to 150 W depending on model

Optional air purging for long lifetime of optics

APPLICATIONS

Photo-acoustics imaging

Non-linear laser spectroscopy

Metrology





Q-TUNE-G is air-cooled, tunable wavelength laser, integrating Optical Parametric Oscillator (OPO) and its pump source. Pump source is Q-switched DPSS laser of Q2 series. Less than 4 ns pulse duration and up to 100 Hz pulse repetition rate make Q-TUNE perfect coherent light source for photoacoustic imaging, non-linear and temporally resolved spectroscopy, metrology.

Q2 series lasers feature water-free laser crystal pumping technology that allows to produce high quality laser beam with up to 100 mJ pulse energy. Advanced laser design resulted in very compact, user-friendly turnkey system that requires little maintenance. There is no chillers or bulky power supplies that one needs to fit under the table. All laser electronics is integrated into housing of the Q-TUNE-G and the only external module is mains adapter that provides 12 or 28 VDC, 50 – 150 W power (depending on model).

Both pump laser and OPO are controlled trough single Ethernet port via build-in web-server. There is no need to install control software – any computer or even cell phone with modern web-browser will be able to control Q-TUNE-G. API is also provided for integration with user devices.

In addition to tunable wavelength output, the Q-TUNE-G provides two extra ports for access to pump laser beams.

Optional extensions available by request:

- **>** Air purging for long lifetime of optics.
- Compact spectrometer for monitoring of OPO wavelength and linewidth.
- > Fiber coupled OPO output.

SPECIFICATIONS 1)

MODEL		Q-TUNE-G					
	-C10	-C100	-E10	-E33	-F10		
Wavelength range		680 – 2100 nm					
Pulse repetition rate 2)	10 Hz	100 Hz	10 Hz	33 Hz	10 Hz		
Pulse energy 3)	> 2	> 2 mJ		> 8 mJ			
Linewidth 4)		< 10 cm ⁻¹					
Pulse duration 5)		< 4 ns					
Pulse-to-pulse stability 6)		< 3 % RMS					
Power drift 7)		± 3.0 %					
Polarization	·						
signal		horizontal					
idler		vertical					
Typical beam diameter 8)	3 n	3 mm		5 mm			
Typical beam divergence 9)	< 3 r	< 3 mrad		< 5 mrad			
Jitter 10)		< 0.5 ns RMS					

PUMP LASER OUTPUTS 11)

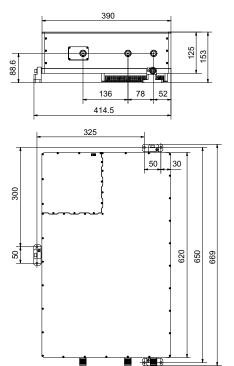
Max pulse energy at 12)			
Fundamental	15 mJ	60 mJ	80 mJ
2nd harmonic	7 mJ	30 mJ	40 mJ

DIMENSIONS

Laser head (W×L×H)	$390 \times 620 \times 135 \text{ mm}^3$	$390 \times 620 \times 153 \text{ mm}^3$		
Power adapter (W×L×H) 13)	$50 \times 125 \times 33 \text{ mm}^3$	$192 \times 178 \times 46 \text{ mm}^3$		
Air purging unit (APII) 14)	$89 \times 422 \times 330 \text{ mm}^3$			

OPERATING REQUIREMENTS

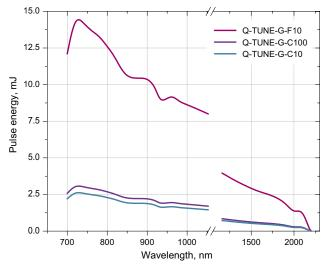
Cooling requirements	Air cooled (water-free)			
Ambient temperature	15 – 25 °C			
Relative humidity (non-condensing)	10 – 80 %			
Mains voltage	90 – 230 VAC, single phase, 47 – 63 Hz ¹⁵⁾			
Average power consumption	< 50 W	< 150 W	< 100 W	< 150 W



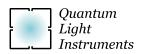
Dimensional drawing of Q-TUNE-G (in mm)



- Due to continuous improvements all specifications are subject to change. Unless stated otherwise all specifications are measured at 800 nm and max pulse repetition rate. The parameters marked typical are not specifications. They are indications of typical performance and will vary with each unit we manufacture.
- ²⁾ Factory-set pulse repetition rate in internal triggering mode. In internal triggering mode repetition rate can be divided by integer number down to f/2, f/3, f/4,.. 1 Hz.
- 3) Measured at 800 nm output. See tuning curves for pulse energies at other wavelengths.
- ⁴⁾ Broadband version is available by request. Linewidth is in 20 – 200 cm⁻¹ range.
- ⁵⁾ FWHM level at 800 nm, measured with 350 ps rise time photodiode.
- 6) Measured during 30 seconds operation after warm-up.
- Over 8 hour period after 20 minutes of warm-up, when ambient temperature variation is less than ±2 °C. Power value is calculated every 1 second.
- 8) Beam diameter is measured 20 cm from laser output at the 4σ level.
- ⁹⁾ Full angle measured at the 4σ level.
- ¹⁰⁾ In respect to falling edge of pump diode triggering pulse.
- Laser pulse energy is optimized for OPO pumping and may differ from standalone laser specifications.
- Outputs can be configured for simultaneous or non-simultaneous with OPO operation. Values indicated here are for non-simultaneous operation.
- 13) Power adapter size depends of model.
- 14) APU is optional. APU provides power for Q-TUNE-G, additional power adapter is not required.
- 15) Laser can be powered from appropriate 12 or 28 VDC power source, depending on model. Please inquire for details.



Q-TUNE-G tuning curves



Quantum Light Instruments Ltd. Mokslininku 6A LT-08412, Vilnius, Lithuania Phone: +370 5 250 3717 Fax: +370 5 250 3716

Email: sales@qlinstruments.com